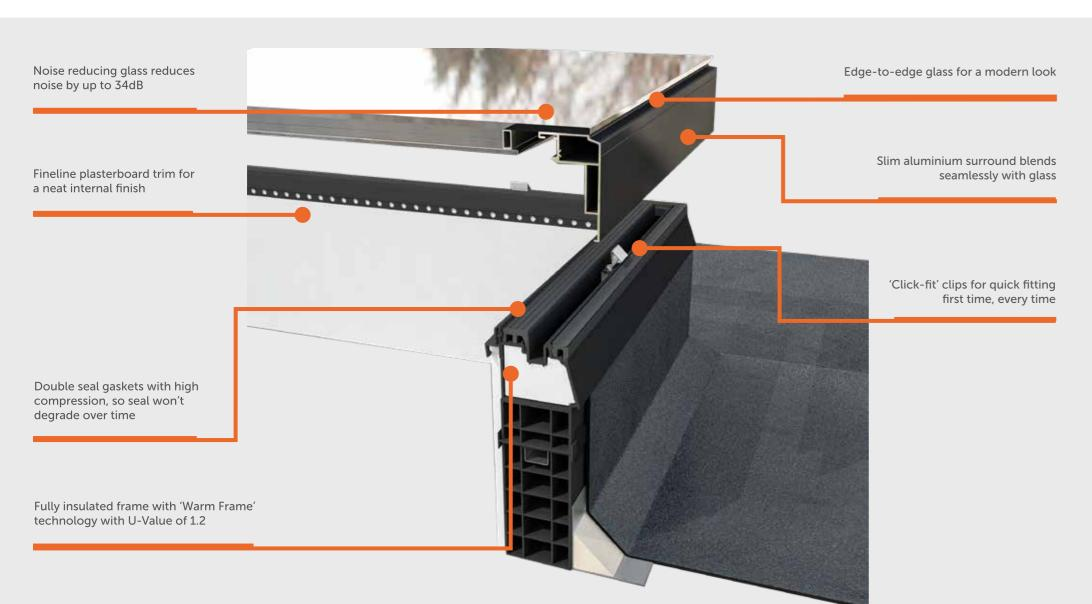
Wendland Flat Skylight







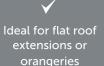


Flood your home with light

A Wendland flat skylight is the perfect choice for an extension or orangery flooding the room below with daylight to create a living space that is bright and airy.

The beauty of the Wendland flat skylight is in its simple design. It blends well with modern homes but can also sit well within a more traditional setting. The unique design features edge-to-edge glass for a modern look – meaning that from the inside, you see only the sky above.

Edge-to-edge glass for more light



quickly.



A relaxing space

The Wendland flat skylight offers excellent

no matter what's going on outdoors.

noise reduction properties, meaning that the

room below will be a peaceful space to enjoy,

With a U-Value of just 1.2 the Wendland flat

helps avoid condensation - extra important

in a kitchen where heat levels can change

You can relax before your flat skylight is

to your home during the installation.

installed, as the Wendland flat skylight is a

'Click to fit' design and faster to install than

other skylights, so there's minimal disruption

skylight is extremely energy efficient, and you can upgrade to an insulated kerb option that

High thermal performance: U-Value of just 1.2

Add more light to your extension

Bringing plenty of light into your new room, Wendland flat skylights are the ideal solution for your home extension.

With a choice of clear and blue glass options, Wendland flat skylights can be designed to bring a personalised feel to the room below.

The highly thermally efficient glazing will help reduce heat loss and noise

10-year

guarantee

pollution, while letting the maximum amount of light enter your room.

Also, using its fast to install 'click fit' system, it also comes with the option of a pre-manufactured kerb, providing the highest quality and thermal efficiency.

| Feature | Blue | Clear |
|--|--------------|----------|
| Light transmission: % of light transmitted through the glass | 41% | 74% |
| Solar rejection: The proportion of the sun's heat that is rejected | 74% | 48% |
| U-Value | 1.0 | 1.0 |
| Toughened | \checkmark | ~ |
| Argon filled cavity | \checkmark | ~ |
| Warm edge spacer | V | ~ |
| Specialist roof glass | V | V |
| Guaranteed for 10 years | V | ✓ |

Wendland flat skylights can be supplied with a choice of clear and blue glass





Fast 'click-fit'

installation

Noise reducing capabilities up to 34dB. Clear glass G-Value 0.5, blue glass G-Value 0.3.

Blue





Noise reducing properties


Your own space



Standard colours: Black, white, grey (bespoke colours available on request)

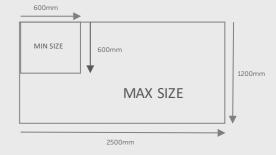






Sizes: The Wendland flat skylight is designed to provide the maximum in uninterrupted sightlines and is available in a number of square or rectangular sizes.

Internal sizes range from 600mm x 600mm up to 2500mm in length.



Kerb: The optional kerb is factory assembled and delivered in one piece to reduce time on site.

- 1. 4° pitch for optimum performance
- 2. Weathering tape for double waterproofing on joints
- 3. Self-aligning internal reinforcement for fast installation
- 4. Tilt fillet for optimum membrane run off
- 5. Fully welded mitred frame means you can install the skylight and waterproof it later

